

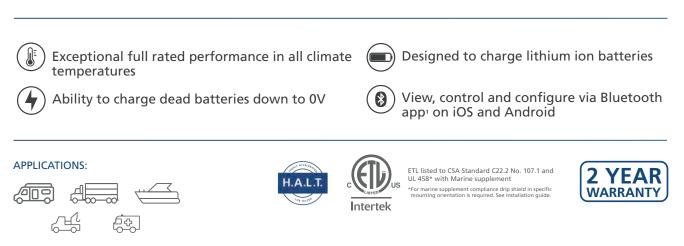


FREEDOM XC INVERTER/CHARGER

> AVAILABLE IN: 12V----1000W/50A 2000W/80A

ROBUST. DURABLE. FLEXIBLE. DESIGNED FOR LITHIUM ION BATTERIES

The Freedom XC inverter/charger offers premium performance in a lightweight compact package. It cranks out full output in invert or charge mode from -4°F - 104°F (-20°C - 40°C) for operation in all climate temperatures. The extended surge rating of the Freedom XC makes it ideal to start difficult loads including fridge and microwave. The quick connect terminals at AC IN/OUT make installation a breeze.









GFCI Cover



AC Input ACC Input DC Terminal Terminal AC Output Remote Port DC Terminal DC Terminal

SIDE VIEW



SIDE VIEW

TOP VIEW

INVERTER FEATURES

Extended Surge Rating

Surges to 2X continuous power for 2 seconds for motor loads

True Sine Wave AC Power

For operation of sensitive and motor loads

Ignition Control

Feature to turn inverter on/off via a 12 VDC signal and to minimize battery drain by switching the inverter off when the ignition key is turned

Wide 10-18 VDC Input Range

Ensures inverter operation on high voltage alternators found on many new vehicle chassis

Programmable AC Under-Voltage (85-110VAC) Shutdown

Feature ideal to operate under weak shore power or generator input

Built in 30A AC Transfer Relay

Senses when outside AC Power is present and transfers the load from the inverter to the source of incoming power

BUILT-IN CHARGER FEATURES

Power Factor Corrected Multi-Stage

Utilizes less shorepower when charging batteries. This frees up more usable AC power for running electrical devices and appliances and reduces the likelihood of tripping shorepower breakers

Programmable

Configurable 3 stage temperature compensated battery charge algorithm for optimal charging of almost any battery type up to 18V

Battery Equalization

Maximizes flooded battery life

Dead Battery Charging Down to 0 Vdc

Power Share

Prioritizes AC loads by reducing the charge current and maintaining the total input current to less than the breaker setting

Lithium Ion Battery Charging

Configurable to charge virtually any lithium ion chemistry. BMS required.

FREEDOM X BLUETOOTH REMOTE PANEL + FXC CONTROL MOBILE APP



FREEDOM X BLUETOOTH REMOTE PANEL (808-0817-02)



- Easily monitor system status
- Monitor alerts
- Change settings conveniently
- Connect via bluetooth
- Available on Android and iOS





IMDSPOWER®

FREEDOM XC INVERTER/CHARGER

FREEDOM XC (817-1050, 817-2080) DATASHEET

ELECTRICAL SPECS - INVERTER

	FREEDOM XC 1000	FREEDOM XC 2000
AC Output Operating Voltage Options	120, 110, 108 Vac	120, 110, 108 Vac
Continuous Output Power	Continuous Power 1000 W @40°C True sine wave (TSW)	Continuous Power 2000 W @40°C True sine wave (TSW)
Continuous AC Output Current	8.4 A	16.7 A
Surge Power (>2 sec)	2000 W	4000 W
Frequency (Configurable)	60 (or 50) Hz	60 (or 50) Hz
Peak Efficiency	91%	91%
Full Load Efficiency	≥ 87.3%	≥ 87.5%
DC Nominal Current at Full Load	100 Adc	192 Adc

ELECTRICAL SPECS - BATTERY CHARGER

	FREEDOM XC 1000	FREEDOM XC 2000
Min Battery Voltage for Charging	0.0 Vdc	0.0 Vdc
Max DC Output Voltage	18.0 Vdc (custom battery type)	18.0 Vdc (custom battery type)
Selectable DC Output Current	User Selectable: 5 - 50 A	User Selectable: 5 - 80 A
Full Load Max AC Input Current	7 Arms	11 Arms
Power Factor at Full Charge Rate	> 98%	> 98%
Operating Input AC Pass-Through Voltage Range	85-140 Vac	85-140 Vac
Safe Non-Operating Input AC Voltage Range	Up to 240 Vac RMS	Up to 240 Vac RMS

GENERAL SPECS

	FREEDOM XC 1000	FREEDOM XC 2000
Operating Temperature Range	-4 to 140 °F (-20 to 60 °C), with output derated above 104 °F (40 °C)	-4 to 140 °F (-20 to 60 °C), with output derated above 104 °F (40 °C)
Storage Temperature Range	-40 to 158 °F (-40 to 70 °C)	-40 to 158 °F (-40 to 70 °C)
Operating Humidity Range	5 to 95% RH, non-condensing	5 to 95% RH, non-condensing
Transfer Relay AC Current Rating	30 A	30 A
DC Input Operating voltage range	LBCO voltage - 18.0 VDC	LBCO voltage - 18.0 VDC
DC Input Max Non-Operating Voltage	24.0 Vdc	24.0 Vdc
DC Input/Output Nominal Voltage (inverting/ Charging)	12.0 Vdc	12.0 Vdc
Part Number	817-1050	817-2080
L x W x H (without flanges)	14.2"(360 mm) x 10.6"(270 mm) x 3.7"(95 mm)	15.4"(390 mm) x 10.8"(275 mm) x 4.0"(102 mm)
L x W x H (with flanges)	14.2"(360 mm) x 11.8"(300 mm) x 3.7"(95 mm)	16.0" (406 mm) x 12.0" (305 mm) x 4.0" (102 mm)
Net Weight	13.4 lbs (6.1 kgs)	16.3 lbs (7.4 kgs)

REGULATORY APPROVALS

FREEDOM XC 1000, FREEDOM XC 2000
ETL listed to CSA 107.1, UL458 and UL458 Marine Supplement (drip shield with product number 808-1050 required) ABYC E-11, A-31
CFR 47, FCC, PART 15, Subpart B, Class B and CAN ICES-3 (B) / NMB-3 (B)

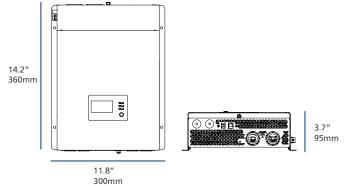


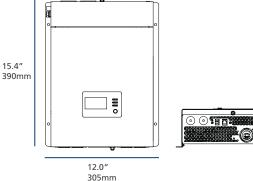




FREEDOM XC (817-1050, 817-2080) DATASHEET

FREEDOM XC 1000 DIMENSIONS







ACCESSORIES

Mfg Part #	Description
808-0817-01	FREEDOM X/XC Remote Panel with 25' (7.62m) cable
808-0817-02	FREEDOM X Bluetooth Remote Panel with 25' (7.62m) cable
808-9817	GFCI Option
31-6257-00 (25ft), 31-6262-00 (50ft)	Remote Panel Cable
808-0232-01	Battery Temperature Sensor (BTS)
808-1050	Drip Shield (for marine use)



15.4″



FREEDOM XC 2000 DIMENSIONS